Al Journal of Agricultural Economics

DOI: 10.1111/1477-9552.12585

# Farmer-friendly delivery of veterinary services: Experimental insights from the Kenyan dairy sector

Kevin W. Maina <sup>1,2</sup>	Martin C. Parlasca <sup>1</sup> 💿	Elizaphan J. O. Rao <sup>2</sup>
Matin Qaim <sup>1,3</sup> 💿		

<sup>1</sup>Center for Development Research (ZEF), University of Bonn, Bonn, Germany <sup>2</sup>International Livestock Research Institute

(ILRI), Nairobi, Kenya <sup>3</sup>Institute for Food and Resource Economics, University of Bonn, Bonn, Germany

#### Correspondence

Kevin W. Maina, Center for Development Research (ZEF), University of Bonn, Genscherallee 3, Bonn 53113, Germany. Email: kevin.maina@uni-bonn.de

#### **Funding information**

CGIAR Standing Panel on Impact Assessment (SPIA), Grant/Award Number: BV1003; CGIAR Livestock CRP; German Federal Ministry for Economic Cooperation and Development (BMZ), Grant/Award Number: ATSAF Academy for International Agricultural Research

### Abstract

Poor health conditions of livestock cause sizeable losses for many farmers in the Global South. Veterinary services, including vaccinations, could help but often fail to reach farmers under typical smallholder conditions. Here, we examine how the provision of a vaccine against East Coast Fever (ECF)—a tick-borne disease affecting cattle in Africa-can be designed to reduce typical adoption barriers. Using data from a choice experiment with dairy farmers in Kenya, we evaluate farmers' preferences and willingness to pay for various institutional innovations in vaccine delivery, such as a stronger role of dairy cooperatives, new payment modalities with a check-off system, vaccination at farmers' homestead, and bundling vaccinations with discounts for livestock insurance. Our data reveal that farmers' awareness of the ECF vaccine is limited and adoption rates are low, largely due to institutional constraints. Results from mixed logit and latent class models suggest that suitable institutional innovationstailored to farmers' heterogeneous conditions-could significantly increase adoption. This general finding likely also holds for other veterinary technologies and services in the Global South.

#### **KEYWORDS**

animal health, cooperatives, dairying, East Coast Fever

#### JEL CLASSIFICATION Q13, Q16, Q1

This is an open access article under the terms of the Creative Commons Attribution License, which permits use, distribution and reproduction in any medium, provided the original work is properly cited. © 2024 The Authors. *Journal of Agricultural Economics* published by John Wiley & Sons Ltd on behalf of Agricultural Economics Society.

# **1** | INTRODUCTION

Livestock value chains employ up to 1.3 billion people worldwide and are critical for food security, income generation, and safety nets (Parlasca & Qaim, 2022; Salmon et al., 2020). This is especially true for many poor people in the Global South. In sub-Saharan Africa, for example, livestock provide food and income to more than 70% of the rural population (Thorne & Conroy, 2017). At the same time, livestock systems continue to be challenged by several risks, including diseases that can cause significant production losses and lead to morbidity and mortality among animals and humans.

Different types of veterinary services that can help mitigate animal health challenges exist, but—as for many other agricultural innovations—such services are often underused (Enahoro et al., 2021). Adoption of veterinary services, including vaccines, is often hampered by low accessibility, liquidity constraints, shortages of veterinary officers, or insufficient knowledge and awareness among livestock farmers. Logistical complications associated with distributing drugs and vaccines can represent additional barriers to adoption (Aina et al., 2018; Marsh et al., 2016). In this article, we analyse how the provision of veterinary services can be improved to reduce adoption barriers for farmers.

We use a vaccine against East Coast Fever (ECF) as a prominent example of a valuable veterinary service for livestock farmers in the Global South. ECF is a tick-borne disease, causing calf mortality rates of up to 80% in severe situations (Gachohi et al., 2012; Homewood et al., 2006; Marsh et al., 2016). Since its vector, the tick *Rhipicephalus appendiculatus*, is an abundant pathogen in Eastern, Central, and Southern Africa, ECF represents the leading cause of mortality in cattle among all tick-borne diseases (Chepkwony et al., 2020). The vaccine against ECF is an interesting case for our study, as it offers lifetime protection, has been existing for many years (Radley et al., 1975), but uptake in Eastern and Southern Africa remains low. In Tanzania, for example, only 11% of livestock farmers have taken up the vaccine (Teufel et al., 2021), even though vaccination would be financially viable for farmers (Babo Martins et al., 2010; Nyangito et al., 1996).

A promising strategy to reduce adoption barriers, and one which forms the practical backdrop to our study, is an aggregated supply of ECF vaccine that involves the coordination of vaccination events with dairy cooperatives and vaccinators. An aggregated approach can possibly overcome issues of reaching out to dispersed farmers in different locations (i.e., Brown et al., 2021; Hollifield & Donnermeyer, 2003), but so far it has not been analysed to what extent aggregation and coordination of supply chains may help to spur the adoption of veterinary services. This research gap is addressed here with choice experimental methods. Our results may provide general insights and may also help in the design of concrete ongoing initiatives. For instance, a larger project by the International Livestock Research Institute (ILRI) and the University of California, Santa Cruz (UCSC), is currently working with Kenyan dairy cooperatives and vaccinators to implement an aggregation strategy for the ECF vaccine in the field.

Our choice experiment with dairy farmers in Kenya analyses farmers' preferences for different attributes of ECF vaccine provision. In particular, we test several institutional innovations not yet available in the market, including a combination of the ECF vaccine with livestock insurance and the possibility of using a check-off system for vaccine payments (Nhantumbo et al., 2016). Depending on their economic, social and geographic situation, farmers may have distinct preferences and needs for the delivery of veterinary services. To allow for such preference heterogeneity, we also test if farmers can be classified into different client types. Accounting for such heterogeneity in the design of technical solutions was shown to be important for livestock farmers in similar settings (Linhoff et al., 2023).

Our analysis of different strategies to increase the demand for ECF vaccine through dairy cooperatives adds to the growing literature on the farmer-friendly design of veterinary services in the Global South (Bennett & Balcombe, 2012; Ouma et al., 2021; Patel et al., 2016) and

2

3

also to the literature concerning critical determinants of provision and utilisation of vaccines and other veterinary services (Enahoro et al., 2021; Karanja-Lumumba et al., 2015; McKune et al., 2021). Furthermore, we contribute to the broader research and policy question if and how cooperative societies may improve access to animal health care in the Global South.

The remainder of this article is organised as follows. Section 2 provides a brief background of veterinary services, dairy cooperatives and input access among dairy farmers in Kenya. Section 3 describes the study area, data and estimation strategy. Section 4 presents the empirical results and discussion. We conclude and give policy implications of our findings in Section 5.

### 2 | VETERINARY SERVICES, DAIRY COOPERATIVES AND INPUT ACCESS IN KENYA

Prior to the 1980s, veterinary services in Kenya and many other countries of Africa were considered a public good and hence organised by the government. However, with increasing fiscal challenges, the World Bank advocated for more market-oriented approaches to service provision (Ilukor, 2017; Oruko & Ndung'u, 2009). Consequently, governments privatised the management of animal health services, giving rise to different delivery systems, including public and private veterinary surgeons, animal health assistants, community-based animal health workers, and informally trained para-vets (Irungu et al., 2006). However, up until now most of these systems have failed to solve the inefficiencies in service delivery largely due to institutional and governance issues (Ilukor, 2017). In particular, the high costs of reaching out to many dispersed farmers coupled with farmers' limited awareness has contributed to the low uptake of animal health services (Ilukor et al., 2015).

High transaction costs are a general issue in the small-farm sector, which can often be addressed through collective action in the form of farmer groups or cooperatives (Fischer & Qaim, 2012; Markelova & Mwangi, 2010; Twine et al., 2019). In Kenya's dairy sector, farmers mainly market their milk through cooperative societies. However, traditionally these cooperative societies were mostly focused on the output market and not on connecting farmers to inputs and veterinary services (Omondi et al., 2017). More recently, some of the dairy cooperatives have been further developed into so-called dairy hubs, trying to build up new links to input and animal health service providers (Kilelu et al., 2017; Omondi et al., 2017).

Coordinating animal health services through cooperatives reduces transaction costs and improves the flow of information among farmers. Moreover, it can help address farmers' liquidity constraints through a 'check-off system', where farmers pay for the services rendered through deductions from the milk proceeds (Rao et al., 2019). Nevertheless, the spread of the dairy hub concept, which intends to develop and offer such approaches within cooperatives, has been slow (Ngeno, 2018). So far, input and health service provision in the Kenyan dairy sector is limited to only a few strong and well-organised cooperative societies.

### **3** | MATERIALS AND METHODS

### 3.1 | Study area and sample selection

To analyse farmers' adoption of the ECF vaccine and their preferences for new approaches of vaccine provision, we collected data from dairy farmers in nine Kenyan counties, namely Baringo, Bomet, Elgeyo-Marakwet, Kericho, Nakuru, Nandi, Trans-Nzoia, Uasin-Gishu and West Pokot (Rift Valley Region); Nyandarua (Mount Kenya Region); and Makueni (Eastern Region). These counties represent semi-intensive to extensive dairy production

#### AE Journal of Agricultural Economics

systems with a high risk of exposure to ticks and ECF (Karanja-Lumumba et al., 2015). The selected counties are also part of a larger research project by ILRI and UCSC, trying to address ECF vaccine adoption constraints through institutional innovations in cooperative societies.

The sample of dairy farmers for our study was randomly selected jointly with the larger ILRI and UCSC project, using a multi-stage sampling technique. First, the nine counties were selected purposively. Second, in these counties a census of dairy cooperative societies was conducted, resulting in 188 dairy cooperatives. Several of these cooperatives were inactive, meaning that they still existed on paper but had ceased collective dairy activities. These inactive cooperatives were excluded. From the others, we obtained information on the number and size of cooperative sub-units, referring to the milk collection points that the cooperative transporters regularly access. As the cooperatives differ considerably in terms of size and geographical spread, we used these sub-units for further sampling to facilitate the fieldwork logistics. From 361 cooperative sub-units, we randomly sampled 210; then, in each sub-unit we randomly selected five farmers, resulting in a total of 1050 dairy farmers for the baseline survey.<sup>1</sup> For our choice experiment, we randomly selected 625 farmers from the baseline sample. The choice experiment was conducted together with the baseline survey between October and December 2021. The sample is considered representative of member farmers in dairy cooperatives in the nine Kenyan counties.

## 3.2 | Choice experiment

We use a discrete choice experiment (DCE) to assess farmers' preferences for an ECF vaccine package that is offered through the cooperatives. The DCE allows the assessment of the values of and possible trade-offs between different attributes of the vaccine package, using farmers' stated preferences in hypothetical choice scenarios (Lancaster, 1966). DCEs are consistent with random utility theory (McFadden & Train, 2000). Rational individuals will prefer choices that yield the highest utility given a set of finite alternatives (Louviere et al., 2000). Appropriate methods can then be applied to reveal the value of utility from the attributes of the choices.

Choice experiments have been widely used in different disciplines including the valuation of environmental goods (Kouser & Qaim, 2013), agricultural value chains (Abebe et al., 2013; Ochieng et al., 2017), and decision-making in livestock regarding genetics, marketing, risk management and health (Linhoff et al., 2023; Ouma et al., 2007, 2021). To identify relevant vaccine package attributes for our experiment, we first conducted a review of the literature on livestock vaccination and risk management (Acosta et al., 2019; Gachohi et al., 2012; Jumba et al., 2020; Shee et al., 2021). This was followed by key informant interviews with experts in Kenya's livestock sector and validation with farmers to ensure that the design of the experiment closely aligns with local circumstances and that all attributes and attribute levels are realistic and consistent.

We selected four attributes in the final design of our choice experiment. The first attribute relates to the mode of payment. We consider two levels, payment by cash and use of check-off. Farmers currently have to pay for vaccinations in cash, which can be challenging due to liquidity constraints. Check-off payment means that farmers can pay later through deduction from the milk proceeds (Omondi et al., 2017; Rao et al., 2019). Currently, in some cooperatives, farmers are using check-off to pay for animal feed and some other inputs. The system is not yet

<sup>&</sup>lt;sup>1</sup>The larger project by ILRI and UCSC involves a randomised controlled trial (RCT) with three treatment arms. Power calculations for this RCT suggested that 70 sub-units per treatment arm with five farmers each would suffice for efficient analysis. For our choice experiment, we do not use different treatment arms.

**TABLE 1** ECF vaccine package attributes and levels used in the choice experiment.

Attribute	Level		Coding
Mode of payment	1	Direct cash	Base level
	2	Check-off at cooperative	Dummy
Vaccine administration point	1	Vaccination done in a common area in the village, e.g., cattle dip	Base level
	2	Vaccination done at farmer's home	Dummy
Livestock insurance discount (KES)	1	No discount on insurance premium	Base level
	2	A reduction of KES 300 on insurance premium	Dummy
	3	A reduction of KES 600 on insurance premium	Dummy
Cost of vaccination including service fee for	1	KES 500	Numerical
the veterinarian/health worker (KES)	2	KES 800	Numerical
	3	KES 1000	Numerical
	4	KES 1200	Numerical

Note: Exchange rate at time of survey, 1 USD = 110 KES.

Abbreviation: KES, Kenyan shillings.

used for ECF vaccination, but could be further developed in this direction with relatively low additional costs.

The second attribute relates to the location of the vaccine administration. Two levels are considered, either administration at a common area in the village or at the farmer's homestead. Vaccination at a common area, such as the cattle dip in the village or the livestock market, represents the traditional approach used in Kenya's small-farm sector. This approach means relatively low transaction costs for the vaccinator, but high costs for farmers in terms of moving their animals (Acosta et al., 2019). In addition to the time and effort, moving the animals to a common area is also associated with higher exposure to other diseases (Railey et al., 2018). Hence, vaccinations at the farmer's homestead may lead to a higher willingness to pay.

The third attribute relates to discounts on annual premiums for insurance cover against livestock mortality. Apart from ECF, farmers face additional risks from other diseases as well as natural disasters with potential losses. A key barrier to insurance uptake is the high cost of insurance premiums (Shee et al., 2021). Vaccination against ECF reduces mortality risk, which means that insurance companies could either lower the premium or offer new insurance contracts with wider risk coverage. During our key informant interviews we learned that insurance companies do require prior vaccination of animals for several of their improved insurance products. In our choice experiment, we include three discount levels for insurance premiums, namely the base value of no discount, a discount of 300 Kenyan shillings (KES), and a discount of KES 600 per animal and year.

The fourth attribute relates to the price of the vaccine per animal. The average price for vaccination at the time of the survey was KES 1000 (approximately US\$9). We use four price levels, namely the base price of KES 1000; a somewhat higher price of KES 1200; a somewhat lower price of KES 800; and a much lower price of KES 500, which is what farmers are sometimes offered in subsidised vaccination drives. The price attribute is treated as numerical. We apply effects coding techniques for the other attributes to allow the measurement of nonlinear effects in the attribute levels (Hensher et al., 2015). All four attributes and their attribute levels are summarised in Table 1.

We used NGENE software and a fractional factorial design to generate meaningful choice sets. Following Caputo et al. (2017), we conducted a pilot survey with choice sets developed

AL Journal of Agricultural Economics

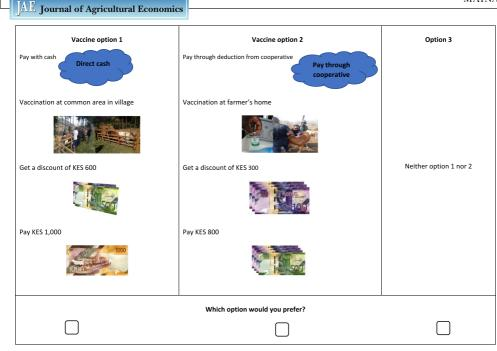


FIGURE 1 Sample of choice card.

6

using an orthogonal design and estimated a multinomial logit model to get coefficient estimates (priors) used in the Bayesian D-efficient design. The pilot study also gave insights on farmers' level of understanding of the choice experiment and helped improve the design of the choice cards and provide additional information about the vaccine. The process yielded 36 choice sets that were randomly blocked into six blocks of six choice sets. The blocks were then randomly assigned to farmers. Each farmer was asked to respond to only one block containing six choice sets to reduce non-response, fatigue, and response bias (Loosveldt & Beullens, 2017). Each of the choice sets included an opt-out option. Farmers were provided with pictorial versions of the cards as shown in Figure 1.

Prior to the implementation of the DCE, farmers were sensitised about the purpose of the exercise, the contents of the choice cards, and how to correctly participate and respond to the choices. Additionally, farmers were given a brief description of the ECF vaccine, how the vaccinations are conducted at present and the effectiveness of the vaccine.

### 3.3 | Econometric framework

To analyse farmers' preferences for ECF vaccination, we apply mixed logit (ML) models rather than the standard logit and probit models for a number of reasons. First, ML models allow taste parameters to vary randomly across decision-makers, accounting for preference heterogeneity (Train, 2009). Second, ML models allow for correlation in unobserved factors and unrestricted substitution patterns over choice situations (Hensher et al., 2015). In our case, farmers responded to six choice sets increasing the probability of correlation in unobserved utility. Third, ML models relax the assumption of independence from irrelevant alternatives (IIA) that is required when using conditional logit models. Hausman specification tests suggest violation of the IIA assumption in our case, so that ML models are preferred.

Following the random utility framework, a sampled farmer i selects their preferred alternative from a set of j ECF vaccine profiles representing different attributes and attribute levels for every k choice situation. The utility function for farmer i can be expressed as:

$$U_{ijk} = \beta_i \boldsymbol{x}_{ijk} + \varepsilon_{ijk,} \tag{1}$$

AE Journal of Agricultural Economics

where  $\beta_i$  is a vector of individual-specific taste coefficients,  $\mathbf{x}_{ijk}$  is a vector of observed attributes of the ECF vaccine and socioeconomic characteristics of the farmer, and  $\varepsilon_{ijk}$  is a stochastic error term assumed to be independent and identically distributed (Gumbel distribution). For each farmer *i*, the parameter  $\beta$  varies in the population with the density denoted as  $f(\beta|\theta)$ , where  $\theta$  is a vector of parameters representing the mean and covariance of  $\beta$  in the population (Train, 2009). In the mixed logit framework, we focus on estimating population parameters ( $\theta$ ) as opposed to  $\beta_i$  (Ouma et al., 2007). Therefore, conditioned on  $\beta_i$ , we can estimate the probability of a farmer selecting alternative *C* as follows:

$$L_{iCk}(\beta_i) = \frac{e^{\beta_i x_{iCk}}}{\sum_{j=1}^i e^{\beta_j x_{ijk}}}$$
(2)

Equation (2) represents the specification of the conditional logit (McFadden, 1973). However, in our case,  $\beta_i$  is unknown. We therefore use unconditional probability. Taking the integral of Equation (2) over all possible values of  $\beta$ , we can express the probability in a mixed logit as follows:

$$P_{iCk}(\theta) = \int L_{iCk}(\beta_i) f(\beta_i | \theta) d\beta_i$$
(3)

Assuming  $\beta$  is normally distributed and there is no closed form of the integral in Equation (3), we simulate it by taking draws of  $\beta$  from the population density  $f(\beta|\theta)$ . We employ the use of Halton draws that yield more accurate approximation compared to Antithetics draws (Ouma et al., 2021; Train, 2009). The models are estimated while allowing correlation of the taste parameters and assuming the parameters to be random and normally distributed with the exception of the price attribute. We also include an alternative specific constant (ASC) in the utility function to capture preference for the status quo option coded as unity if a farmer chooses the current practice of accessing the vaccine through the local government programmes or private animal health practitioners (or no vaccination at all), and zero if any of the alternative coefficient of the ASC can be interpreted as a positive utility of vaccinating animals through the cooperative as opposed to the current practice.

Based on this framework, we can estimate the willingness to pay (WTP) for the vaccine attributes as the rate of change in the attribute divided by the rate of change in the vaccine price attribute (marginal rate of substitution):

$$WTP_i = -\frac{\beta_i}{\beta_{\text{price}}}$$
(4)

Although the ML model accounts for preference heterogeneity, it does not explain the sources of heterogeneity (Boxall & Adamowicz, 2002; Greene & Hensher, 2003). The sources may relate to socioeconomic characteristics of farmers and a possible solution would be to interact the characteristics with vaccine attributes. However, this requires a prior selection of key individual-specific variables (Ouma et al., 2007). As an alternative, in addition to the ML, we employ the latent class (LC) model that intrinsically sorts individuals into latent classes to

7

E Journal of Agricultural Economics

explain the sources of heterogeneity. Taste preferences are considered homogeneous within classes but heterogeneous across classes (Boxall & Adamowicz, 2002). Classes are not observable, and the assignment of classes is probabilistic based on the socioeconomic characteristics of individuals. The probability that farmer i chooses alternative C in a choice set k given that they belong to class d is given by:

$$P(iCk |d|) = \prod_{k=1}^{K} \frac{\exp(\beta_d \boldsymbol{x}_{iCk})}{\sum_{j=1}^{J} \exp(\beta_d \boldsymbol{x}_{njk})}$$
(5)

where  $x_{iCk}$  is a vector of ECF vaccine attributes associated with alternative *C* in choice situation *k*. The class-specific parameter  $\beta_d$  captures preference heterogeneity across classes. Using a multinomial logit form, we can estimate the probabilities of class membership as:

$$P(d) = \frac{\exp(\theta'_d z_k)}{\sum_{d=1}^{D} \exp(\theta'_d z_k)}, \theta'_d = 0$$
(6)

where  $z_k$  represents observable characteristics that determine class membership, and  $\theta'_d$  is a vector of parameters which is normalised to zero for one class to ensure identification of membership parameters for the other classes. We determine the optimum number of classes based on the Akaike information criterion (AIC), the Bayesian information criterion (BIC), and the consistent Akaike information criterion (CAIC) as proposed by Boxall and Adamowicz (2002).

# 4 | RESULTS AND DISCUSSION

# 4.1 | Descriptive results

Table 2 shows household and farm characteristics of dairy farmers sampled for the survey and choice experiment. Household heads are largely men. The long average experience in dairy farming of 20 years suggests substantial technical know-how in animal production. Farmers have an average farm size of 6.4 acres that includes both land for grazing and crop cultivation. However, 72% of the farmers practise zero-grazing dairy production. Nearly all herds consist of cows of improved breed, which is not surprising given that most farmers produce milk primarily for commercial sales. Although improved breeds have higher milk output, they are more susceptible to ECF infection than local breeds.

We measured household resource constraints using the wealth scorecard adopted from Schreiner (2018). Farmers are asked a total of ten questions that are used to rate the poverty likelihood of the household. We then use the national poverty line for Kenya<sup>2</sup> to interpret the score and corresponding estimates of poverty likelihood. The wealth index score for the sampled households is 33.5 on average. To put this into perspective, the likelihood that a household with a wealth index of 33.5 falls below the national poverty line is around 55% (Schreiner, 2018). Table 2 also shows that access to agricultural extension and credit is low, at around 33% each.

To better understand the relevance of ECF and other livestock diseases for farming operations in Kenya, we asked respondents about the incidence and cases of mortality for

<sup>&</sup>lt;sup>2</sup>Per adult equivalent national poverty lines based on the 2015 Kenya Integrated Household Budget Survey.

#### TABLE 2 Household and farm characteristics.

Variables	Mean	Std dev
Male household head (male = 1)	0.80	
Age of household head (years)	53.61	13.70
Education of household head (years of schooling completed)	12.35	4.61
Dairy farming experience (years)	20.06	12.84
Household size (count)	4.26	2.35
Wealth index	33.53	13.60
Income from off-farm activities (yes = 1)	0.70	
Distance to local market (kilometres)	4.05	4.52
Distance to a motorable road (kilometres)	0.85	3.02
Farm size (acres)	6.40	11.70
Herd size (TLU cattle)	4.73	13.18
Proportion of improved breed to total herd size	0.97	0.15
Confined/zero-grazing system (yes=1)	0.72	
Past experience in taking credit (yes=1)	0.34	
Access to extension $(yes = 1)$	0.33	

*Note:* N = 625. TLU=tropical livestock units with conversion factors based on Njuki et al. (2011) for sub-Saharan Africa: cow and ox=1, local cow=0.8, heifer=0.5, immature male cattle=0.6, calf=0.2; At the time of survey 1 USD=110 KES.

several diseases within the last 12 months preceding the survey. Self-reported disease incidences are shown in Panel A of Figure 2. Panel B shows self-reported case fatality for animals associated with a certain disease. ECF had by far the highest incidence rate compared to all other reported diseases. The case fatality rate of ECF is also high at 19%. Due to imperfect knowledge and recognition of ECF symptoms, the real figure of infection may even be higher. These results clearly emphasise the seriousness of animal health problems caused by ECF.

In the survey, we also asked about farmers' knowledge of ECF and the vaccine as a preventative measure. Table 3 shows that most farmers have heard of the disease and can correctly identify related symptoms. Awareness of the vaccine, in contrast, is much lower at 41%, and only 10.6% of the farmers said to have ever used the vaccine. These low adoption levels are comparable to other African contexts (Teufel et al., 2021).

The divide between the relevance of ECF for farming operations on the one hand, and the low use of vaccines on the other, raises the question why more farmers do not choose to vaccinate their livestock. In Figure 3, we summarise self-reported reasons for non-adoption of the vaccine. Limited knowledge about the vaccine is the most frequently mentioned reason. However, limited accessibility also seems to be an important problem. Increasing farmers' access to the vaccine by involving cooperatives in vaccine provision could therefore help raise farmers' adoption. This is also supported by the finding that neither the cost nor a lack of trust in the effectiveness of the vaccine appear to be major adoption barriers.

Previous research suggested that using the ECF vaccine is actually profitable for farmers on average (Babo Martins et al., 2010; Muraguri et al., 1998). Because these existing studies are all several years old and input and output prices tend to change over time, we used our own survey data to check whether the profitability finding still holds today. Employing a cost-benefit analysis, we find that the net present value of vaccine adoption is positive and actually quite high at around US\$205 (Table S1 in the online supplementary material). Even if this calculation is not the focus of this study, it underlines that the ECF vaccine should be commercially attractive for farmers if the existing adoption constraints can be overcome.

9

AL Journal of Agricultural Economics

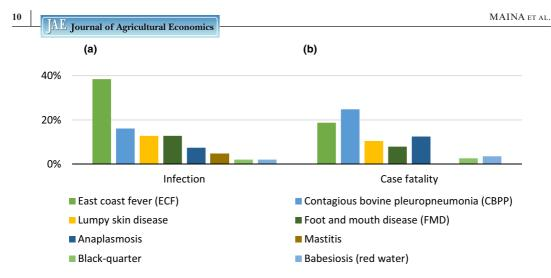
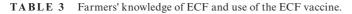
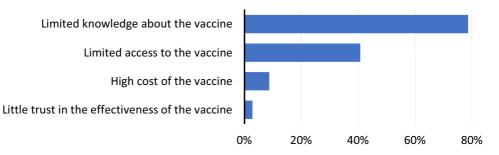


FIGURE 2 Reported incidence and case fatality of livestock diseases affecting dairy farmers in Kenya.



Share of farmers who:	
(1) Have heard of ECF	91.5%
(2) Correctly identified ECF symptoms	79.7%
(3) Are aware of the ECF vaccine	41.1%
(4) Have ever used the ECF vaccine	10.6%

*Note*: N = 625.





## 4.2 | Results and discussion of the choice experiment

We report simulated maximum likelihood estimates for the ML model (using 500 Halton draws) in Table 4. The negative and statistically significant ASC coefficient indicates that farmers generally prefer aggregated delivery of the ECF vaccine through the cooperative over the current delivery channels through individual public and private surgeons. To test if prior awareness of the vaccine and the information provided before the choice experiment may have biased farmers' choices, we also estimated a model with interaction terms between the ASC and awareness of the vaccine. Based on the results of this model, we do not find any evidence for such bias (Table S2 in the online supplementary material).

**TABLE 4** Simulated maximum likelihood estimates from the mixed logit model.

Vaccine trait	Mean coefficient	Derived SD coefficient
Non-random parameters in the utility funct	ion	
ASC	-6.66*** (0.38)	
Price of the vaccine	-6.12*** (0.08)	0.73*** (0.06)
Random parameters in the utility function		
Check-off	0.66*** (0.09)	1.67*** (0.12)
Vaccine administration at farmer's homestead	0.72*** (0.08)	1.26*** (0.11)
Insurance discount of KES 300	0.17 (0.21)	1.41*** (0.32)
Insurance discount of KES 600	0.39* (0.21)	1.69*** (0.34)
Log-likelihood at start values	-2569.65	
Simulated log-likelihood at convergence	-2279.49	
Likelihood ratio test	$606.03 (\chi^2 (15)) ***$	
Halton draws	500	
Number of observations	3750	

*Note*: \*\*\*, \*\* and \* represent statistical significance at 1%, 5% and 10% levels, respectively. Standard errors in parentheses. Abbreviations: ASC, alternative specific constant; SD, standard deviation.

The price coefficient in Table 4 is negative and statistically significant, implying that farmers prefer low vaccine prices over higher prices, as one would expect. In terms of the other vaccine package attributes, farmers exhibit a positive preference for a vaccine package that is paid through a check-off with the cooperative as opposed to paying up front with cash. This can be explained by low liquidity among farmers and widespread credit constraints. In addition, payment through check-off tends to reduce farmers' exposure to the risk that a cow dies or has extremely low milk productivity. Other credit options, such as microfinance through savings and credit cooperatives, typically involve some form of guarantee beyond the milk income, for example, through cosigning of another member of the cooperative in addition to the member's savings in case of default.

The positive and statistically significant coefficient for the location of vaccine administration suggests that farmers prefer to have their animals vaccinated at their homestead as opposed to moving the animals to a common location in the village. As mentioned earlier, this result can be explained by reduced transaction costs for farmers and lower exposure of their animals to other diseases. Considering livestock insurance discounts, we observe a positive preference for a discount of KES 600 on the insurance premium against mortality. This coefficient is only marginally significant, whereas the coefficient for the KES 300 discount is statistically insignificant. These results suggest that farmers have limited interest in livestock insurance, such that a small discount on the insurance premium would hardly change their valuation of the vaccination package. Indeed, the uptake of livestock insurance is very low among Kenyan dairy farmers, mainly due to limited information and experience and high premium costs. Livestock insurers often charge 4% of the estimated value of animals per annum. More generally, the uptake of private agricultural insurance by farmers in Kenya is fairly low (Clarke, 2016; Kramer et al., 2023; Shee et al., 2021).

To better understand farmers' trade-offs between vaccine attributes, we estimate the WTP (Greene & Hensher, 2003; Hole & Kolstad, 2012). We highlight results for vaccine attributes with significant coefficient estimates in the base model in Table 5. The estimates can be interpreted as incremental values over the base price of the vaccine. On average, the ECF vaccine today costs KES 1000. The results indicate that farmers are willing to pay 21% more

All Journal of Agricultural Economics

Vaccine trait	Mean WTP	SD	Lower CI	Upper CI
Check-off	0.21	0.52	0.15	0.26
Vaccine administration at farmer's homestead	0.25	0.41	0.21	0.30
Insurance discount of KES 600	0.10	0.07	-0.01	0.20

**TABLE 5** Marginal willingness to pay estimates for ECF vaccine attributes from the mixed logit model.

*Note*: Confidence intervals (CI) refer to the 95% confidence level. Mean values are interpreted as marginal rates of substitution (MRS) between individual-specific coefficients for the attribute level and the price attribute. MRS is multiplied by 100 for interpretation as a percentage change (%).

for the vaccine with the check-off payment option. Further, farmers are willing to pay 25% more if vaccinations are provided at their homestead. Finally, farmers would be willing to pay 10% more if the vaccination is associated with a KES 600 discount on the premium for insurance against livestock mortality. Although the check-off and vaccination location results are encouraging and useful for designing concrete delivery packages to increase uptake, the insurance result rather suggests that bundling ECF vaccines and livestock insurance is not necessarily a promising option to entice vaccine adoption. A 10% higher WTP means KES 100, which is well below the KES 600 discount on the insurance premium.

As shown in Table 4, all attributes have statistically significant standard deviation estimates, indicating the presence of preference heterogeneity among farmers. To further examine preference heterogeneity and identify possible sources, we estimate latent class models. Boxall and Adamowicz (2002) comparison of the goodness-of-fit measures (i.e., log-likelihood function [LL], AIC, BIC and CAIC) indicates that a model with two classes is the most parsimonious. Starting with a model with one class, we increased the number of classes until model convergence was no longer achieved. A solution was reached with a two-class model, which was empirically and conceptually valid (Table S3 in the online supplementary material). Around 40% of the farmers can be assigned to class 1, and the remaining 60% of farmers to class 2.

Comparisons of selected socio-demographic characteristics between farmers in the two classes are presented in Table 6. While many of the differences are relatively small in magnitude, several are statistically significant. For example, we find that farmers in class 2 have higher levels of education, have invested more in a zero-grazing production system, and are generally better-off in terms of ownership of assets and access to extension services. Farmers in class 1, on the other hand, have better access to roads and off-farm income, have more experience with credit, and are more aware of ECF.

These differences between the two classes can explain some of the results of the latent class analysis in Table 7. For example, farmers in class 1 have a much higher preference for checkoff payments than farmers in class 2, which is plausible given that farmers in class 1 are significantly less wealthy. Moreover, farmers in class 1 are more likely to have used check-off payment options for other farm inputs in the past, which may contribute to more trust in such modalities offered by the cooperatives. These results suggest that check-off systems work well and could be an interesting mechanism to increase vaccine adoption, at least for farmers in class 1.

In contrast, farmers in class 2 have a stronger preference for vaccine administration at their homestead than farmers in class 1. This difference may be caused by the fact that farmers in class 2 are farther away from critical infrastructure such as roads. Furthermore, farmers in class 2 have larger average herd sizes than farmers in class 1, meaning that more animals would need to be moved to common areas. Also, a larger proportion of farmers in class 2 practice confined/zero-grazing production systems, meaning that moving animals may be associated with higher risks of the animals contracting other livestock diseases.

With regards to discounts on livestock insurance premiums, we find that only farmers in class 2 have a positive and statistically significant preference for such arrangements and only

TABLE 6 Selected characteristics of respondents among latent classes.

Socioeconomic characteristics	Class 1	Class 2	<i>p</i> -Value
Male household head (male=1)	0.82	0.78	0.00***
Education of household head (years of schooling completed)	11.98 (4.79)	12.61 (4.46)	0.00***
Distance to a motorable road (kilometres)	0.56 (0.02)	1.02 (0.05)	0.00***
Wealth index	32.13 (13.48)	34.50 (13.60)	0.00***
Income from off-farm activities (yes = 1)	0.71	0.69	0.01***
Herd size (TLU)	4.26 (3.52)	5.06 (16.89)	0.00***
Proportion of improved breed to total herd size	0.97	0.99	0.22
Confined/zero-grazing system (yes = 1)	0.69	0.74	0.00***
Awareness of ECF (yes = 1)	0.74	0.72	0.01**
Awareness of ECF vaccine (yes = 1)	0.41	0.41	0.37
Previous use of ECF vaccine (yes=1)	0.11	0.10	0.03**
Past experience in taking credit (yes $=$ 1)	0.38	0.31	0.00***
Previous use of check-off ( $yes = 1$ )	0.56	0.54	0.02**
Access to extension $(yes = 1)$	0.32	0.35	0.00***

*Note:* \*\*\*, \*\* and \* represent statistical significance at 1%, 5% and 10% levels, respectively. Standard deviations in parentheses. *p*-values for *t*-tests and Chi<sup>2</sup> tests.

Abbreviation: TLU, tropical livestock unit.

nodel.
nodel

Vaccine trait	Class 1	Class 2
Utility function coefficients		
ASC	-3.21*** (0.40)	-5.78*** (0.74)
Price of vaccination per animal	-0.002*** (0.0003)	-0.002*** (0.0001)
Check-off	1.68*** (0.20)	-0.17** (0.08)
Vaccine administration at farmer's homestead	-0.10 (0.12)	0.75*** (0.07)
Insurance discount of KES 300	-0.51 (0.28)	0.27 (0.17)
Insurance discount of KES 600	-0.22 (0.28)	0.34** (0.17)
Class membership coefficients		
Constant	0.08 (0.41)	
Distance to a motorable road (kilometres)	-0.31** (0.16)	
Wealth index	-0.02*** (0.01)	
Access to off-farm income (dummy)	-0.03 (0.24)	
Past experience in taking credit (dummy)	0.37 (0.24)	
Awareness of ECF (dummy)	0.33 (0.26)	
Awareness of ECF vaccine (dummy)	0.09 (0.24)	
Number of observations	1444	2306
Class share	38.5%	61.5%
Log-likelihood	-2360.02	

Note: \*\*\*, \*\* and \* represent significance at 1%, 5% and 10% levels, respectively. Standard errors in parentheses.

for the higher discount of KES 600. This is consistent with findings from the literature that wealthier farmers are often more interested in formal agricultural insurance than poorer farmers (Binswanger-Mkhize, 2012). However, even for farmers in class 2, the additional WTP for

A Journal of Agricultural Economics

 $\operatorname{AE}$  Journal of Agricultural Economics

insurance discounts is small, meaning that bundling vaccine delivery with livestock insurance is not a promising option.

# 5 | CONCLUSION

Veterinary services, including vaccines, remain underused in many parts of the Global South. Although limited awareness and financial constraints among farmers are widespread problems, inappropriate delivery channels for many animal health services are also a relevant issue that keeps adoption rates low. In this study, we have analysed preferences of dairy farmers in Kenya for new institutional strategies to improve the delivery of vaccinations against a common disease, namely East Coast Fever (ECF), which causes high economic losses. Our survey data show that—in spite of high ECF incidence rates and the availability of an effective ECF vaccine—only around 10% of the farmers have ever used the vaccine. The data further suggest that low levels of farmers' awareness and problems in terms of accessing the vaccine are major barriers to wider adoption.

Current ECF vaccine delivery systems are not sufficiently tailored to the needs and conditions of local dairy farmers, who typically only keep a small number of cows and calves on their dispersed farms. The standard model is that either private or public veterinary surgeons deal with individual farmers, who are asked to bring their animals to a common area in the village for vaccination. In this context, dairy cooperatives could play an important role in terms of increasing farmers' awareness of vaccination services and in terms of aggregating demand. We conducted a choice experiment to better understand farmers' preferences. Results show that farmers have a positive general attitude towards vaccination options channelled through their cooperative societies. Farmers prefer a check-off system over cash payments for vaccinations. They also prefer vaccinations done at their homestead rather than in a common village area. For these two features, farmers are willing to pay significantly more than for current vaccination at home option it is 25%. These results clearly suggest that designing vaccination delivery services in these directions could increase adoption considerably. In contrast, bundling ECF vaccination with discounts for livestock insurance premiums does not seem to be a very promising option.

However, we also find notable preference heterogeneity among dairy farmers. Wealthier farmers with larger herd sizes have a much stronger preference for getting their animals vaccinated at home than farmers with smaller herds. In contrast, poorer farmers have a stronger preference for vaccination payments through a check-off system, whereas wealthier farmers prefer cash payments. These differences suggest that vaccination delivery options should be somewhat flexible, considering farmers' economic and social conditions in a particular setting. Such flexibility should be relatively easy to implement with more active involvement of the cooperative societies.

A few limitations of our study should be mentioned. First, the hypothetical nature of the choice experiment may not perfectly reflect farmers' real-life choices. However, our study analyses delivery options that are not yet implemented in practice so that real market data are not available. That said, discrete choice experiments are able to reduce some of the hypothetical bias typically associated with stated preference methods (Penn & Hu, 2018). Second, our approach utilises cross-sectional data on preferences for the vaccine package so that the relationship between preferences and socioeconomic variables remains associational. Even though preferences are often assumed to be stable, future studies could compile panel data to further investigate this relationship. Third, ECF is an important economic issue for livestock farming in Africa, but the supply of ECF vaccines is only one example of many underused veterinary services. Further research on different types of veterinary services would be helpful to better understand the possible external validity of our results.

### ${\Bbb A}{\Bbb E}$ Journal of Agricultural Economics

In spite of these limitations, a few cautious policy implications should be in order. ECF vaccines and other potentially effective veterinary technologies and services are currently underused by livestock farmers in the Global South due to various institutional constraints. Institutional innovation is required for more effective delivery and adoption. Addressing technology adoption gaps will lead to economic and social gains for farmers and—through higher productivity—also to environmental benefits, for instance by reducing the climate footprint of livestock production. Farmer cooperatives and other types of producer organisations could play a larger role in raising awareness and in organising the delivery of veterinary services. Delivery approaches should develop new institutional mechanisms to overcome typical farmer adoption barriers, such as liquidity constraints and high transaction costs. New information and communication technologies could possibly ease logistical challenges. Delivery approaches should be flexible and tailored to farmers' needs and conditions in particular contexts. Some public support may be needed to strengthen cooperative capacities to develop and implement such new types of services. However, public support does not necessarily mean that the veterinary technologies and services themselves will need to be subsidised, as our results clearly suggest that farmers' have a positive willingness to pay for services that meet their needs and preferences.

### **ACKNOWLEDGEMENTS**

We would like to thank the CGIAR Standing Panel on Impact Assessment (SPIA) for the funding of this study. Kevin W. Maina is also grateful to the ATSAF Academy for supporting this research through a PhD scholarship. We are grateful to all our research assistants and ILRI colleagues who contributed to the survey. We also acknowledge all the farmers, cooperative societies, and County government extension staff who immensely contributed to this study despite their busy schedules. We would also like to thank two anonymous reviewers and editor Jonathan Brooks for their helpful comments. The views expressed here are those of the authors and do not in any way reflect the views of the donors or the authors' institutions. Open Access funding enabled and organized by Projekt DEAL.

### FUNDING INFORMATION

This research was carried out as part of the ILRI project on Demand and liquidity coordination to foster the adoption of livestock vaccination: an experiment with smallholder dairy cooperatives in Kenya (SPIA-ITM) funded by SPIA (grant number: LoA No. L20HQ165) and partially by the Livestock CRP that was supported by contributors to the CGIAR Trust Fund. Kevin W. Maina received a stipend from the ATSAF Academy for International Agricultural Research (ACINAR). ACINAR, commissioned by the German Federal Ministry for Economic Cooperation and Development (BMZ), is being carried out by ATSAF e.V. on behalf of the Deutsche Gesellschaft für Internationale Zusammenarbeit (GIZ) GmbH. The funders had no role in study design, data collection, analysis, interpretation of results, and decision to publish.

### CONFLICT OF INTEREST STATEMENT

The authors report no potential conflicts of interest.

### DATA AVAILABILITY STATEMENT

The data used in this study are available from the corresponding authors upon request.

### ETHICS STATEMENT

This study did not involve use of human or animal sample materials. All interviewed persons gave their informed consent prior to their inclusion in the study. All applicable guidelines for the care and use of animals were followed. The study protocols were reviewed and approved

by the ILRI Institutional Research Ethics Committee (Ref. ILRI-IREC2021-13) and the ZEF Research Ethics Board (Ref. 8b\_22).

### ORCID

Martin C. Parlasca https://orcid.org/0000-0002-0562-3018 Matin Qaim https://orcid.org/0000-0003-4143-0763

### REFERENCES

- Abebe, G. K., Bijman, J., Kemp, R., Omta, O., & Tsegaye, A. (2013). Contract farming configuration: Smallholders' preferences for contract design attributes. *Food Policy*, 40, 14–24. https://doi.org/10.1016/j.foodpol.2013.01.002
- Acosta, D., Hendrickx, S., & McKune, S. (2019). The livestock vaccine supply chain: Why it matters and how it can help eradicate peste des petits Ruminants, based on findings in Karamoja, Uganda. Vaccine, 37, 6285–6290. https://doi.org/10.1016/j.vaccine.2019.09.011
- Aina, I., Ayinde, O. E., Thiam, D., & Miranda, M. (2018). Willingness to pay for index-based livestock insurance: Perspectives from West Africa. 30th international conference of agricultural economists (ICAE). https://doi.org/ 10.22004/ag.econ.277383
- Babo Martins, S., di Giulio, G., Lynen, G., Peters, A., & Rushton, J. (2010). Assessing the impact of East Coast fever immunisation by the infection and treatment method in Tanzanian pastoralist systems. *Preventive Veterinary Medicine*, 97(3–4), 175–182. https://doi.org/10.1016/j.prevetmed.2010.09.018
- Bennett, R., & Balcombe, K. (2012). Farmers' willingness to pay for a tuberculosis cattle vaccine. Journal of Agricultural Economics, 63(2), 408-424. https://doi.org/10.1111/j.1477-9552.2011.00330.x
- Binswanger-Mkhize, H. P. (2012). Is there too much hype about index-based agricultural insurance? Journal of Development Studies, 48(2), 187–200. https://doi.org/10.1080/00220388.2011.625411
- Boxall, P. C., & Adamowicz, W. L. (2002). Understanding heterogeneous preferences in random utility models: A latent class approach. *Environmental and Resource Economics*, 23, 421–446. https://doi.org/10.1023/A:10213 51721619
- Brown, B., Samaddar, A., Singh, K., Leipzig, A., Kumar, A., Kumar, P., Singh, D. K., Malik, R., Craufurd, P., Kumar, V., & McDonald, A. (2021). Understanding decision processes in becoming a fee-for-hire service provider: A case study on direct seeded rice in Bihar, India. *Journal of Rural Studies*, 87, 254–266. https://doi.org/ 10.1016/j.jrurstud.2021.09.025
- Caputo, V., Scarpa, R., & Nayga, R. M. (2017). Cue versus independent food attributes: The effect of adding attributes in choice experiments. *European Review of Agricultural Economics*, 44(2), 211–230. https://doi.org/10.1093/ erae/jbw022
- Chepkwony, R., Castagna, C., Heitkönig, I., Van Bommel, S., & Van Langevelde, F. (2020). Associations between monthly rainfall and mortality in cattle due to East Coast Fever, Anaplasmosis and Babesiosis. *Parasitology*, 147(14), 1743–1751. https://doi.org/10.1017/S0031182020001638
- Clarke, D. J. (2016). A theory of rational demand for index insurance. *American Economic Journal: Microeconomics*, 8(1), 283–306. https://doi.org/10.1257/mic.20140103
- Enahoro, D., Galiè, A., Abukari, Y., Chiwanga, G. H., Kelly, T. R., Kahamba, J., Massawe, F. A., Mapunda, F., Jumba, H., Weber, C., Dione, M., Kayang, B., & Ouma, E. (2021). Strategies to upgrade animal health delivery in village poultry systems: Perspectives of stakeholders from northern Ghana and central zones in Tanzania. *Frontiers in Veterinary Science*, 8, 611357. https://doi.org/10.3389/fvets.2021.611357
- Fischer, E., & Qaim, M. (2012). Linking smallholders to markets: Determinants and impacts of farmer collective action in Kenya. World Development, 40(6), 1255–1268. https://doi.org/10.1016/j.worlddev.2011.11.018
- Gachohi, J., Skilton, R., Hansen, F., Ngumi, P., & Kitala, P. (2012). Epidemiology of East Coast Fever (*Theileria parva* infection) in Kenya: Past, present and the future. *Parasites and Vectors*, 5(1), 1–13. https://doi.org/10.1186/ 1756-3305-5-194
- Greene, W. H., & Hensher, D. A. (2003). A latent class model for discrete choice analysis: Contrasts with mixed logit. Transportation Research Part B: Methodological, 37(8), 681–698. https://doi.org/10.1016/S0191-2615(02)00046-2
- Hensher, D. A., Rose, J. M., & Greene, W. H. (2015). *Applied choice analysis* (Second ed.). Cambridge University Press.
- Hole, A. R., & Kolstad, J. R. (2012). Mixed logit estimation of willingness to pay distributions: A comparison of models in preference and WTP space using data from a health-related choice experiment. *Empirical Economics*, 42(2), 445–469. https://doi.org/10.1007/s00181-011-0500-1
- Hollifield, C. A., & Donnermeyer, J. F. (2003). Creating demand: Influencing information technology diffusion in rural communities. *Government Information Quarterly*, 20(2), 135–150. https://doi.org/10.1016/S0740-624X(03) 00035-2
- Homewood, K., Trench, P., Randall, S., Lynen, G., & Bishop, B. (2006). Livestock health and socio-economic impacts of a veterinary intervention in Maasailand: Infection-and-treatment vaccine against East Coast Fever. *Agricultural Systems*, 89(2–3), 248–271. https://doi.org/10.1016/j.agsy.2005.09.004

AL Journal of Agricultural Economics

- Ilukor, J. (2017). Improving the delivery of veterinary services in Africa: Insights from the empirical application of transaction costs theory in Uganda and Kenya. *Revue Scientifique et Technique/Office International des Épizooties*, 36(1), 279–289.
- Ilukor, J., Birner, R., & Nielsen, T. (2015). Addressing governance challenges in the provision of animal health services: A review of the literature and empirical application transaction cost theory. *Preventive Veterinary Medicine*, 122(1–2), 1–13. https://doi.org/10.1016/j.prevetmed.2015.10.003
- Irungu, P., Omiti, J. M., & Mugunieri, L. G. (2006). Determinants of farmers' preference for alternative animal health service providers in Kenya: A proportional hazard application. *Agricultural Economics*, 35(1), 11–17. https://doi.org/10.1111/j.1574-0862.2006.00134.x
- Jumba, H., Teufel, N., Baltenweck, I., de Haan, N., Kiara, H., & Owuor, G. (2020). Use of the infection and treatment method in the control of East Coast fever in Kenya: Does gender matter for adoption and impact? Gender, Technology and Development, 24(3), 297–313. https://doi.org/10.1080/09718524.2020.1829359
- Karanja-Lumumba, T., Mugambi, J., & Wesonga, F. (2015). Adoption of East Coast fever vaccine among smallholder dairy farmers in Kenya: The case of north-rift Kenya. *East African Agricultural and Forestry Journal*, 81(1), 34–39. https://doi.org/10.1080/00128325.2015.1040646
- Kilelu, C. W., Klerkx, L., & Leeuwis, C. (2017). Supporting smallholder commercialisation by enhancing integrated coordination in agrifood value chains: Experiences with dairy hubs in Kenya. *Experimental Agriculture*, 53(2), 269–287. https://doi.org/10.1017/S0014479716000375
- Kouser, S., & Qaim, M. (2013). Valuing financial, health, and environmental benefits of Bt cotton in Pakistan. Agricultural Economics, 44(3), 323–335. https://doi.org/10.1111/agec.12014
- Kramer, B., Waweru, C., & Malacarne, J. G. (2023). Summing the parts: How does "bundling" affect willingness-topay for seeds and insurance in a sample of Kenyan farmers? 2023 Agricultural & Applied Economics Association Annual Meeting, Washington DC; July 23–25, 2023.
- Lancaster, K. J. (1966). A new approach to consumer theory. *Journal of Political Economy*, 74(2), 132–157. https://doi. org/10.1086/259131
- Linhoff, M., Mußhoff, O., & Parlasca, M. C. (2023). Insuring against droughts: Addressing issues of trust, transparency and liquidity in the demand for livestock index insurance. *Climate and Development*, 15(3), 240–250. https://doi.org/10.1080/17565529.2022.2077689
- Loosveldt, G., & Beullens, K. (2017). Interviewer effects on non-differentiation and straightlining in the European social survey. *Journal of Official Statistics*, 33(2), 409–426. https://doi.org/10.1515/jos-2017-0020
- Louviere, J. J., Hensher, D. A., Swait, J. D., & Adamowicz, W. (2000). State choice methods: Analysis and applications. Cambridge University Press. https://doi.org/10.1017/cbo9780511753831.008
- Markelova, H., & Mwangi, E. (2010). Collective action for smallholder market access: Evidence and implications for Africa. *Review of Policy Research*, 27(5), 621–640. https://doi.org/10.1111/j.1541-1338.2010.00462.x
- Marsh, T. L., Yoder, J., Deboch, T., McElwain, T. F., & Palmer, G. H. (2016). Livestock vaccinations translate into increased human capital and school attendance by girls. *Science Advances*, 2(12), 1–7. https://doi.org/10.1126/ sciadv.1601410
- McFadden, D. (1973). Conditional logit analysis of qualitative choice behavior. In *Frontier in econometrics* (pp. 105–142). Academic Press.
- McFadden, D., & Train, K. (2000). Mixed MNL models for discrete response. *Journal of Applied Econometrics*, 15(5), 447–470. https://doi.org/10.1002/1099-1255(200009/10)15:5<447:AID-JAE570>3.0.CO;2-1
- McKune, S., Serra, R., & Touré, A. (2021). Gender and intersectional analysis of livestock vaccine value chains in Kaffrine, Senegal. *PLoS One*, 16(7), e0252045. https://doi.org/10.1371/journal.pone.0252045
- Muraguri, G. R., Mbogo, S. K., McHardy, N., & Kariuki, D. P. (1998). Cost analysis of immunisation against East Coast fever on smallholder dairy farms in Kenya. *Preventive Veterinary Medicine*, 34(4), 307–316. https://doi. org/10.1016/S0167-5877(97)00086-X
- Ngeno, V. (2018). Impact of dairy hubs on smallholder welfare: Empirical evidence from Kenya. *Agricultural and Food Economics*, 6(1), 1–12. https://doi.org/10.1186/s40100-018-0107-3
- Nhantumbo, N. S., Zivale, C. O., Nhantumbo, I. S., & Gomes, A. M. (2016). Making agricultural intervention attractive to farmers in Africa through inclusive innovation systems. World Development Perspectives, 4, 19–23. https://doi.org/10.1016/j.wdp.2016.12.003
- Njuki, J., Poole, E. J., Johnson, N. L., Baltenweck, I., Pali, P. N., Lokman, Z., & Mburu, S. (2011). Gender, livestock and livelihood indicators (version 2). International Livestock Research Institute. https://hdl.handle.net/10568/ 33974
- Nyangito, H. O., Richardson, J. W., Mundy, D. S., Mukhebi, A. W., Zimmel, P., & Namken, J. (1996). Economic impacts of East Coast fever immunization on smallholder farms, Kenya: A simulation analysis. *Agricultural Economics*, 13(3), 163–177. https://doi.org/10.1016/0169-5150(95)01169-2
- Ochieng, D. O., Veettil, P. C., & Qaim, M. (2017). Farmers' preferences for supermarket contracts in Kenya. Food Policy, 68, 100–111. https://doi.org/10.1016/J.FOODPOL.2017.01.008
- Omondi, I., Zander, K. K., Bauer, S., & Baltenweck, I. (2017). Understanding farmers' preferences for artificial insemination services provided through dairy hubs. *Animal*, 11(4), 677–686. https://doi.org/10.1017/S175173111 6002354

**AE** Journal of Agricultural Economics

- Oruko, L., & Ndung'u, L. (2009). An analysis of animal healthcare service delivery in Kenya. In *Institutional economics perspectives on African agricultural development* (p. 257). International Food Policy Research Institute (IFPRI). https://doi.org/10.2499/9780896297814BK
- Ouma, E., Abdulai, A., & Drucker, A. (2007). Measuring heterogeneous preferences for cattle traits among cattlekeeping households in East Africa. *American Journal of Agricultural Economics*, 89(4), 1005–1019. https://doi. org/10.1111/j.1467-8276.2007.01022.x
- Ouma, E., Dione, M., Mtimet, N., Lule, P., Colston, A., Adediran, S., & Grace, D. (2021). Demand for taenia solium cysticercosis vaccine: Lessons and insights from the pig production and trading nodes of the Uganda pig value chain. Frontiers in Veterinary Science, 8, 611166. https://doi.org/10.3389/fvets.2021.611166
- Parlasca, M. C., & Qaim, M. (2022). Meat consumption and sustainability. Annual Review of Resource Economics, 14, 17–41. https://doi.org/10.1146/annurev-resource-111820
- Patel, E., Mwaura, S., Kiara, H., Morzaria, S., Peters, A., & Toye, P. (2016). Production and dose determination of the infection and treatment method (ITM) Muguga cocktail vaccine used to control East Coast fever in cattle. *Ticks and Tick-borne Diseases*, 7(2), 306–314. https://doi.org/10.1016/j.ttbdis.2015.11.006
- Penn, J. M., & Hu, W. (2018). Understanding hypothetical bias: An enhanced meta-analysis. American Journal of Agricultural Economics, 100(4), 1186–1206. https://doi.org/10.1093/ajae/aay021
- Radley, D. E., Brown, C. G. D., Cunningham, M. P., Kimber, C. D., Musisi, F. L., Payne, R. C., Purnell, R. E., Stagg, S. M., & Young, A. S. (1975). East coast fever: 3. Chemoprophylactic immunization of cattle using oxytetracycline and a combination of theilerial strains. *Veterinary Parasitology*, 1(1), 51–60. https://doi.org/10.1016/ 0304-4017(75)90007-2
- Railey, A. F., Lembo, T., Palmer, G. H., Shirima, G. M., & Marsh, T. L. (2018). Spatial and temporal risk as drivers for adoption of foot and mouth disease vaccination. *Vaccine*, 36(33), 5077–5083. https://doi.org/10.1016/j.vacci ne.2018.06.069
- Rao, E. J. O., Omore, A., & Twine, E. (2019). Farmers' preference for bundled input-output markets and implications for adapted dairy hubs in Tanzania: A choice experiment. *Agribusiness*, 35(3), 358–373. https://doi.org/10.1002/ agr.21565
- Salmon, G. R., MacLeod, M., Claxton, J. R., Pica Ciamarra, U., Robinson, T., Duncan, A., & Peters, A. R. (2020). Exploring the landscape of livestock 'Facts'. *Global Food Security*, 25, 100329. https://doi.org/10.1016/j.gfs.2019. 100329
- Schreiner, M. (2018). Simple poverty scorecard® tool Kenya.
- Shee, A., Turvey, C. G., & Marr, A. (2021). Heterogeneous demand and supply for an insurance-linked credit product in Kenya: A stated choice experiment approach. *Journal of Agricultural Economics*, 72(1), 244–267. https://doi. org/10.1111/1477-9552.12401
- Teufel, N., Korir, L., Hammond, J., van Wijk, M., & Kiara, H. (2021). Farm and livelihood characteristics after ITM vaccination against East Coast fever in Tanzania. *Frontiers in Veterinary Science*, 8, 639762. https://doi.org/10. 3389/FVETS.2021.639762/PDF
- Thorne, P., & Conroy, C. (2017). Chapter 9 Research on livestock, livelihoods, and innovation. In S. Snapp & B. Pound (Eds.), Agricultural systems (2nd ed., pp. 303–330). Academic Press. https://doi.org/10.1016/B978-0-12-802070-8.00009-8
- Train, K. E. (2009). Discrete choice methods with simulation. In *Discrete choice methods with simulation* (Second ed.). Cambridge University Press. https://doi.org/10.1017/CBO9780511805271
- Twine, E. E., Baltenweck, I., Omore, A. O., Rao, E. J. O., Org, J. R., & Org, A. O. (2019). Are technology adoption and collective action important in accessing credit? Evidence from milk producers in Tanzania. *The European Journal of Development Research*, 31, 388–412. https://doi.org/10.1057/s41287-018-0158-z

### SUPPORTING INFORMATION

Additional supporting information can be found online in the Supporting Information section at the end of this article.

How to cite this article: Maina, K.W., Parlasca, M.C., Rao, E.J.O. & Qaim, M. (2024) Farmer-friendly delivery of veterinary services: Experimental insights from the Kenyan dairy sector. *Journal of Agricultural Economics*, 00, 1–18. Available from: <u>https://doi.org/10.1111/1477-9552.12585</u>

18